
### Protect Yourself with Your Snubnose Revolver: Your Comprehensive Guide to Self-Defense with a Small But Mighty Firearm

In the realm of self-defense, the snubnose revolver stands as a compact and reliable choice for those seeking personal protection without sacrificing concealability. Its small size and ease of concealment make it an ideal companion for concealed carry, while its potent firepower provides peace of mind in a dangerous world.

This comprehensive guide will delve into the world of snubnose revolvers, providing insights into choosing the right gun, ammunition, and holster.

We'll also explore essential training tips and safety considerations to ensure you wield your snubnose revolver with confidence and competence.



#### Protect Yourself With Your Snubnose Revolver

by Grant Cunningham

★ ★ ★ ★ ★ 4.5 out of 5 Language : English : 11782 KB File size : Enabled Text-to-Speech Screen Reader : Supported Enhanced typesetting: Enabled Word Wise : Enabled Print length : 218 pages Lending : Enabled



**Choosing the Right Snubnose Revolver** 

Selecting the ideal snubnose revolver involves considering several key factors, including caliber, barrel length, frame material, and action type.

#### Caliber

Snubnose revolvers typically come in calibers ranging from .22 LR to .357 Magnum. While .22 LR offers minimal recoil and affordability, calibers like .38 Special and .357 Magnum provide more stopping power. Determine the balance between recoil tolerance and desired stopping power to select the optimal caliber for your needs.

#### **Barrel Length**

Barrel length in snubnose revolvers usually falls between 1.875 inches and 2.5 inches. Shorter barrels enhance concealability but may compromise accuracy and muzzle velocity. Consider your primary intended use (concealed carry or home defense) when selecting the barrel length.

#### **Frame Material**

Snubnose revolvers are commonly available with stainless steel or aluminum alloy frames. Stainless steel offers superior corrosion resistance, while aluminum alloy is lightweight and durable. Choose the frame material that aligns with your priorities and budget.

#### **Action Type**

Snubnose revolvers primarily come in two action types: double-action and single-action. Double-action revolvers allow you to pull the trigger to both cock the hammer and fire the round, while single-action revolvers require manual cocking of the hammer before each shot. Consider your preference for ease of use and speed.

#### **Choosing the Right Ammunition**

Selecting the appropriate ammunition for your snubnose revolver is crucial. Factors to consider include bullet weight, velocity, and type.

#### **Bullet Weight**

Bullet weight impacts recoil and penetration. Heavier bullets generally penetrate deeper but produce more recoil, while lighter bullets offer less recoil but may have reduced penetration. Choose a bullet weight that provides adequate penetration for your intended use and minimizes excessive recoil.

#### **Velocity**

Velocity refers to the speed at which the bullet travels. Higher velocity bullets deliver greater energy and penetration, but may also generate more recoil. Balance velocity with bullet weight and recoil tolerance to find the optimal ammunition for your needs.

#### **Type**

Snubnose revolvers can accommodate various bullet types, including full metal jacket (FMJ),hollow point (HP),and soft point (SP). FMJ bullets offer reliable penetration and minimal expansion, while HP and SP bullets expand upon impact, creating larger wound channels. Select the bullet type based on your intended use and local regulations.

#### **Choosing the Right Holster**

The holster plays a critical role in ensuring safe and accessible carry of your snubnose revolver. Consider the following factors when choosing a holster.

#### **Carry Position**

Determine your preferred carry position, whether inside the waistband (IWB),outside the waistband (OWB),or ankle carry. Each position has its advantages, so choose the one that suits your comfort and concealability needs.

#### **Material**

Holsters come in various materials, including leather, nylon, and Kydex. Leather offers comfort and durability, nylon provides affordability and lightweight construction, while Kydex excels in retention and durability. Select the material that best meets your requirements.

#### Retention

Proper retention ensures your revolver stays securely in the holster during physical activity or a struggle. Look for holsters with adjustable retention screws or straps to achieve the optimal balance between quick access and secure retention.

#### Concealability

If concealed carry is your primary goal, prioritize holsters that minimize printing (the outline of the firearm under clothing). Smaller, compact holsters designed for snubnose revolvers aid in effective concealment.

#### **Essential Training Tips**

Mastering the safe and effective use of your snubnose revolver requires proper training. Here are some essential tips:

#### **Safety First**

Always prioritize firearm safety by following the four cardinal rules: treat every gun as if it's loaded, keep your finger off the trigger until ready to fire, never point the gun at anything you don't intend to shoot, and be aware of your target and what's beyond it.

#### **Fundamentals of Marksmanship**

Develop a solid foundation in marksmanship principles, including proper stance, grip, sight alignment, and trigger control. Practice regularly to refine your accuracy and consistency.

#### **Recoil Management**




#### Protect Yourself With Your Snubnose Revolver

by Grant Cunningham


★ ★ ★ ★ ★ 4.5 out of 5 : English Language : 11782 KB File size : Enabled Text-to-Speech Screen Reader : Supported Enhanced typesetting: Enabled Word Wise : Enabled Print length : 218 pages Lending : Enabled





## Dead Serious: Breaking the Cycle of Teen Suicide

Teen suicide is a serious problem. In the United States, suicide is the second leading cause of death for people aged 15 to 24. Every year, more than...



# Surviving My Years in the Westboro Baptist Church: A Journey of Indoctrination, Trauma, and Redemption

In the quaint town of Topeka, Kansas, where the rolling hills met the vibrant blue sky, I embarked on a harrowing journey that would profoundly shape...